

KWAME NKRUMAH UNIVERSITY OF SCIENCE AND TECHNOLOGY, KUMASI

Basic Statistics for 54th Congregation

ABSTRACT

The objective of this publication is to present to you, our guest, and the general public attending our 54th congregation, statistical information about the Kwame Nkrumah University of Science and Technology (KNUST), Kumasi. This booklet contains information covering staff strength and student population for the 2019/2020 academic year. For this academic year, we received a total of 70,338 applications, of which 37,873 (54%) were males and 32,465 (46%) were females. Of this number, only 43,892 were admitted - of which 35214 enrolled. Our current student population stands at 74358 with 42,665 (57%) males and 31,693 (43%) females. The above figures, however, are inclusive of Diploma students from various Health Training Institutions throughout the country. KNUST currently has an international student population of 676 made up of 363 (54%) males and 323 (42%) females from 46 countries. Our current staff strength also stands at 3,036 with 2,238 (74%) males and 798 (26%) females. A total of 10,519 undergraduates - made up of 6,404 (61%) males and 4,115 (39%) females are being presented for this graduation, as well as 156 postgraduates, made up of 111 (71%) males and 45 (29%) females.

CONTENTS

Graduands Distribution For Graduate Programmes By College, Faculty, Class And Gender	1
Graduands Distribution For Post Graduate Programmes By College, Faculty, Class And Gender	3
Application And Admission Info By College And Gender	4
Current Student Information By Gender	4
Application And Admission Information By Colleges	5
Application And Admission Info By College, Faculty And Gender	7
Undergraduate Application And Admission Info By College And Gender	10
Post Graduate Application And Admission Info By College And Gender	11
Student Enrolment By College, Faculty And Gender	12
Undergraduate Enrolment Of Ghanaian Students	14
Post Graduate Enrolment Of Ghanaian Students	15
Enrolment By International Students	16
Enrolment By Students By Nationality	17
Undergraduate Enrolment Of International Students	18
Post Graduate Enrolment Of International Students	19
Gender Distribution (Junior Staff)	20
Gender Distribution (Senior Staff)	26
Gender Distribution Senior Member - Academic)	35
Gender Distribution (Senior Member - Administrative)	42
Age Distribution	46
Age Distribution Of Staff (Colleges)	47
Halls Of Residence	50
Approved Hostels By Occupancy Of Students	51

LIST OF FIGURES

-igure 1: Gender Distribution	4
Figure 2: Application and Admission Information	5
Figure 3: Application and Admission Information	6
Figure 4 Application and Admission Trends	6
Figure 5: Student enrolment by gender, college and faculty	13

GRADUANDS DISTRIBUTION FOR GRADUATE PROGRAMMES BY COLLEGE, FACULTY, CLASS AND GENDER

		FII	RST CL	.ASS		OND (ER DI\	CLASS (ISION)			CLASS VISION)		PASS	6	DIS	STING	CTION		TOTA	L
COLLEGE	FACULTY	GEN	DER		GEN	IDER		GEN	DER	TOTAL	GEN	DER		GEN	IDER		тот	ΓAL	
		М	F	TOTAL	М	F	TOTAL	М	F		М	F	TOTAL	М	F	TOTAL	М	F	TOTAL
	Agriculture	26	4	30	146	77	223	114	46	160	9	1	10	0	0	0	295	128	423
AGRICULTURE AND NATURAL RESOURCES	Renewable and Natural Resources	7	6	13	76	57	133	80	66	146	5	1	6	0	0	0	168	130	298
1.200011020	TOTAL	33	10	43	222	134	356	194	112	306	14	2	16	0	0	0	463	258	721
ARTS AND	Art	33	47	80	219	149	368	56	20	76	0	0	0	0	0	0	308	216	524
BUILT	Built Environment	41	25	66	270	171	441	174	91	265	11	1	12	0	0	0	496	288	784
ENVIRONMENT	TOTAL	74	72	146	489	320	809	230	111	341	11	1	12	0	0	0	804	504	1308
	Civil and Geo- Engineering	84	21	105	167	53	220	71	16	87	4	0	4	0	0	0	326	90	416
ENGINEERING	Electrical and Computer Engineering	72	10	82	122	27	149	63	11	74	0	0	0	0	0	0	257	48	305
	Mechanical and Chemical Engineering	53	17	70	260	53	313	164	31	195	6	0	6	0	0	0	483	101	584
	TOTAL	209	48	257	549	133	682	298	58	356	10	0	10	0	0	0	1066	239	1305
	Allied Health Sciences	12	11	23	64	170	234	29	69	98	1	1	2	0	0	0	106	251	357
HEALTH	Pharmacy and Pharmceutical Sciences	2	0	2	10	7	17	13	7	20	183	107	290	0	0	0	208	121	329
33.2.1320	KNUST School of Medicine and Dentistry	0	0	0	0	0	0	0	0	0	269	210	479	0	0	0	269	210	479

		FII	RST CL	.ASS		OND (PER DI\	CLASS /ISION)			CLASS VISION)		PAS	6	DIS	STINC	CTION		ТОТА	L
COLLEGE	FACULTY	GEN	IDER		GEN	IDER		GEN	DER	TOTAL	GEN	IDER		GEN	IDER		TO	ΓAL	
		М	F	TOTAL	М	F	TOTAL	М	F		М	F	TOTAL	М	F	TOTAL	М	F	TOTAL
	School of Public Health	3	9	12	17	32	49	2	5	7	0	0	0	0	0	0	22	46	68
	School of Veterinary Medicine	0	0	0	0	0	0	0	0	0	20	1	21	0	0	0	20	1	21
	TOTAL	17	20	37	91	209	300	44	81	125	473	319	792	0	0	0	625	629	1254
	Law	6	2	8	25	45	70	58	44	102	2	0	2	0	0	0	91	91	182
HUMANITIES AND SOCIAL SCIENCES	Social Sciences	121	113	234	367	476	843	249	271	520	12	6	18	0	0	0	749	866	1615
	KNUST School of Business	63	51	114	124	99	223	90	53	143	3	0	3	0	0	0	280	203	483
	TOTAL	190	166	356	516	620	1136	397	368	765	17	6	23	0	0	0	1120	1160	2280
	Biosciences	60	49	109	173	194	367	75	126	201	22	6	28	0	0	0	330	375	705
SCIENCE	Physical and Computational Sciences	113	30	143	360	133	493	268	115	383	9	1	10	0	0	0	750	279	1029
	TOTAL	173	79	252	533	327	860	343	241	584	31	7	38	0	0	0	1080	654	1734
INSTITUTE OF DISTANCE LEARNING	Institute of Distance Learning	34	10	44	424	238	662	568	340	908	206	81	287	14	2	16	1246	671	1917
	TOTAL	730	405	1135	2824	1981	4805	2074	1311	3385	762	416	1178	14	2	16	6404	4115	10519

GRADUANDS DISTRIBUTION FOR POST GRADUATE PROGRAMMES BY COLLEGE, FACULTY, CLASS AND GENDER

		I	//ASTE	RS		PHD				
COLLEGE	FACULTY	GEN	DER	TOTAL	GEN	IDER	TOTAL	TO	IAL	TOTAL
		М	F		М	F		М	F	
	Agriculture	15	6	21	5	0	5	20	6	26
AGRICULTURE AND NATURAL RESOURCES	Renewable and Natural Resources	0	0	0	1	0	1	1	0	1
TIEGOTIOES	TOTAL	15	6	21	6	0	6	21	6	27
	Art	8	3	11	0	0	0	8	3	11
ARTS AND BUILT ENVIRONMENT	Built Environment	0	0	0	2	2	4	2	2	4
	TOTAL	8	3	11	2	2	4	10	5	15
	Civil and Geo- Engineering	1	0	1	3	0	3	4	0	4
ENGINEERING	Mechanical and Chemical Engineering	9	2	11	1	0	1	10	2	12
	TOTAL	10	2	12	4	0	4	14	2	16
	Allied Health Sciences	1	2	3	0	0	0	1	2	3
	Pharmacy and Pharmaceutical Sciences	1	4	5	1	1	2	2	5	7
HEALTH SCIENCES	KNUST School of Medicine and Dentistry	10	4	14	0	0	0	10	4	14
	School of Public Health	1	0	1	0	0	0	1	0	1
	TOTAL	13	10	23	1	1	2	14	11	25
	Law	1	0	1	0	0	0	1	0	1
HUMANITIES AND SOCIAL SCIENCES	Social Sciences	2	2	4	1	1	2	3	3	6
HUMANITIES AND SOCIAL SCIENCES	KNUST School of Business	1	0	1	2	0	2	3	0	3
	TOTAL	4	2	6	3	1	4	7	3	10
SCIENCE	Biosciences	15	14	29	5	1	6	20	15	35
	Physical and Computational Sciences	13	2	15	3	0	3	16	2	18
	TOTAL	28	16	44	8	1	9	36	17	53
INSTITUTE OF DISTANCE LEARNING	Institute of Distance Learning	9	1	10	0	0	0	9	1	10
	TOTAL	87	40	127	24	5	29	111	45	156

APPLICATION AND ADMISSION INFO BY COLLEGE AND GENDER

0 "		APPLIED		(QUALIFIE	D		ADMITTE	D	NE	W ENTRA	NT	E	NROLLE	D
College	F	М	Т	F	M	Т	F	М	Т	F	М	Т	F	М	Т
CANR	482	1254	1736	363	968	1331	730	1865	2595	535	1345	1880	1632	3880	5512
CABE	2827	5506	8333	2363	4372	6735	1959	3434	5393	1788	3187	4975	3521	6368	9889
CoE	1387	6219	7606	1167	5014	6181	712	2995	3707	487	1966	2453	1371	6518	7889
CoE*	57	262	319	12	31	43	12	31	43	0	0	0	0	0	0
CHS	6635	4712	11347	4646	3777	8423	1738	1169	2907	1580	1130	2710	4490	3367	7857
CHS*	7982	2467	10449	7570	2382	9952	7714	2387	10101	7110	2284	9394	7180	2337	9517
CoHSS	8058	7956	16014	6006	5858	11864	3429	3883	7312	2362	2417	4779	6552	7380	13932
IDL	2945	5843	8788	2647	5118	7765	2665	5157	7822	2284	4248	6532	3699	7048	10747
CoS*	103	84	187	103	84	187	103	84	187	28	38	66	28	38	66
CoS	1989	3570	5559	1573	2844	4417	1377	2448	3825	845	1580	2425	3220	5729	8949
TOTAL	32465	37873	70338	26450	30448	56898	20439	23453	43892	17019	18195	35214	31693	42665	74358
PERCENTAGE	46%	54%	100%	46%	54%	100%	47%	53%	100%	48%	52%	100%	43%	57%	100%
Starred (*) progra	mmes by /	Affiliate Ins	stitutions												

CURRENT STUDENT INFORMATION BY GENDER

GENDER	CURRENT STUDENT POPULATION
MALE	42665
FEMALE	31693
TOTAL	74358

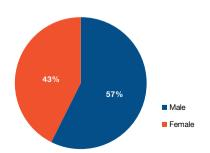
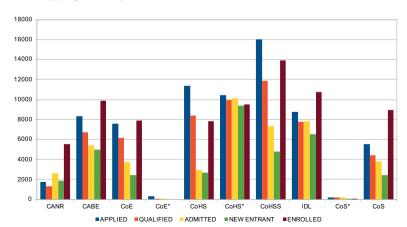


Figure 1: Gender Distribution

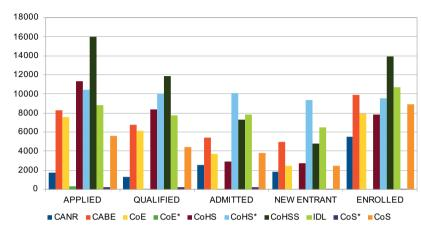
APPLICATION AND ADMISSION INFORMATION BY COLLEGES

College	APPLIED	QUALIFIED	ADMITTED	NEW ENTRANT	ENROLLED
CANR	1736	1331	2595	1880	5512
CABE	8333	6735	5393	4975	9889
CoE	7606	6181	3707	2453	7889
CoE*	319	43	43	0	0
CHS	11347	8423	2907	2710	7857
CHS*	10449	9952	10101	9394	9517
CoHSS	16014	11864	7312	4779	13932
IDL	8788	7765	7822	6532	10747
CoS*	187	187	187	66	66
CoS	5559	4417	3825	2425	8949
TOTAL	70338	56898	43892	35214	74358

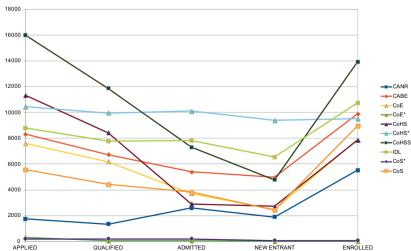
Starred (*) programmes by Affiliate Institutions



◆ Figure 2: Application and Admission Information



◆ Figure 3: Application and Admission Information



▼ Figure 4 Application and Admission Trends

6 I KNUST Basic Statistics for 54th Congregation

APPLICATION AND ADMISSION INFO BY COLLEGE, FACULTY AND GENDER

COLLEGE	FACULTY	,	APPLIE)	C	UALIFIE	:D	Α	DMITTE	:D	NE	W ENTR	ANT		ENT STU	
		F	М	Т	F	М	Т	F	М	Т	F	М	Т	F	М	Т
	Agriculture	248	821	1069	183	626	809	383	1244	1627	288	910	1198	870	2555	3425
AGRICULTURE AND NATURAL RESOURCES	Renewable Natural Resources	234	433	667	180	342	522	347	621	968	247	435	682	762	1325	2087
	TOTAL	482	1254	1736	363	968	1331	730	1865	2595	535	1345	1880	1632	3880	5512
	Art	823	1480	2303	542	928	1470	547	833	1380	441	685	1126	1332	2172	3504
ART AND BUILT	Built Environment	1134	2649	3783	959	2084	3043	527	1180	1707	453	989	1442	1338	2860	4198
ENVIRONMENT	Educational Studies	870	1377	2247	862	1360	2222	885	1421	2306	894	1513	2407	851	1336	2187
	TOTAL	2827	5506	8333	2363	4372	6735	1959	3434	5393	1788	3187	4975	3521	6368	9889
	Civil And Geo- Engineering	522	1955	2477	435	1562	1997	234	907	1141	168	582	750	471	2160	2631
	Civil And Geo- Engineering *	19	101	120	3	4	7	3	4	7	0	0	0	0	0	0
	Electrical And Computer Engineering	394	2103	2497	337	1703	2040	185	801	986	110	553	663	311	1580	1891
ENGINEERING	Electrical And Computer Engineering*	19	101	120	8	23	31	8	23	31	0	0	0	0	0	0
	Mechanical And Chemical Engineering	471	2161	2632	395	1749	2144	293	1287	1580	209	831	1040	589	2778	3367
	Mechanical And Chemical Engineering*	19	60	79	1	4	5	1	4	5	0	0	0	0	0	0
	TOTAL	1444	6481	7925	1179	5045	6224	724	3026	3750	487	1966	2453	1371	6518	7889

COLLEGE	FACULTY		APPLIEC		Q	UALIFIE	:D	А	DMITTE	D	NE\	W ENTR	ANT		ENT STU PULATI	
		F	M	Т	F	М	Т	F	М	Т	F	M	Т	F	М	Ţ
	Allied Health Sciences	3928	1389	5317	2443	1017	3460	1070	438	1508	955	364	1319	2398	914	3312
	Allied Health Sciences*	7927	2421	10348	7515	2336	9851	7659	2341	10000	7055	2238	9293	7125	2291	9416
	Pharmacy and Pharmaceutical Sciences	749	1069	1818	634	904	1538	214	300	514	168	246	414	912	1216	2128
HEALTH SCIENCES	KNUST School of Medicine and Dentistry	1781	1992	3773	1494	1708	3202	317	256	573	259	233	492	1046	1019	2065
	KNUST School of Medicine and Dentistry*	55	46	101	1	4	5	55	46	101	55	46	101	55	46	101
	School of Public Health	147	165	312	106	119	225	106	120	226	92	94	186	86	87	173
	School of Veterinary Medicine	30	97	127	23	71	94	31	55	86	106	193	299	48	131	179
	TOTAL	14617	7179	21796	12216	6159	18375	9452	3556	13008	8690	3414	12104	11670	5704	17374
	KNUST School of Business	3395	3663	7058	2592	2740	5332	1555	1841	3396	1044	1068	2112	2452	3034	5486
HUMANITIES AND SOCIAL SCIENCES	Law	1157	708	1865	920	533	1453	156	157	313	123	238	361	416	427	843
SOCIAL SCIENCES	Social Sciences	3506	3585	7091	2494	2585	5079	1718	1885	3603	1195	1111	2306	3684	3919	7603
	TOTAL	8058	7956	16014	6006	5858	11864	3429	3883	7312	2362	2417	4779	6552	7380	13932
INSTITUTE OF DISTANCE LEARNING	Institute of Distance Learning	3048	5927	8975	2750	5202	7952	2768	5241	8009	2312	4286	6598	3727	7086	10813

COLLEGE	FACULTY	1	APPLIEC)	Q	UALIFIE	D	А	.DMITTE	D	NEV	V ENTR	ANT		ENT STU	
		F	М	Т	F	М	Т	F	М	Т	F	M	Т	F	M	T
	Biosciences	1237	900	2137	934	751	1685	791	837	1628	521	528	1049	1868	1837	3705
	Biosciences*	103	84	187	103	84	187	103	84	187	28	38	66	28	38	66
SCIENCE	Physical and Computational Sciences	649	2586	3235	536	2009	2545	483	1527	2010	296	1014	1310	1324	3854	5178
	TOTAL	1989	3570	5559	1573	2844	4417	1377	2448	3825	845	1580	2425	3220	5729	8949
TOTAL		32465	37873	70338	26450	30448	56898	20439	23453	43892	17019	18195	35214	31693	42665	74358

UNDERGRADUATE APPLICATION AND ADMISSION INFO BY COLLEGE AND GENDER

COLLEGE						QUALIFIED ADMITTED NEW ENTRANT							RENT STU OPULATIO		
	F	M	Т	F	М	Т	F	M	Т	F	М	Т	F	М	Т
CANR	444	1107	1551	330	842	1172	697	1738	2435	510	1268	1778	1632	3880	5512
CABE	2609	4884	7493	2173	3823	5996	1770	2886	4656	1597	2589	4186	3521	6368	9889
CoE	1245	5568	6813	1066	4578	5644	621	2583	3204	426	1788	2214	1371	6518	7889
CoE*	57	262	319	12	31	43	0	0	0	0	0	0	0	0	0
CHS	6378	4299	10677	4471	3510	7981	9276	3287	12563	8472	3054	11526	11670	5704	17374
CHS*	7982	2467	10449	7570	2382	9952	0	0	0	0	0	0	0	0	0
CoHSS	7575	6927	14502	5616	5044	10660	3038	3060	6098	2101	1994	4095	6552	7380	13932
IDL	1614	3015	4629	1390	2499	3889	1396	2511	3907	1282	2214	3496	3727	7086	10813
CoS	1690	3055	4745	1329	2461	3790	1234	2146	3380	847	1467	2314	3220	5729	8949
CoS*	103	84	187	103	84	187	0	0	0	0	0	0	0	0	0
TOTAL	29697	31668	61365	24060	25254	49314	18032	18211	36243	15235	14374	29609	31693	42665	74358
PERCENTAGE	48%	52%	100%	49%	51%	100%	50%	50%	100%	51%	49%	100%	43%	57%	100%

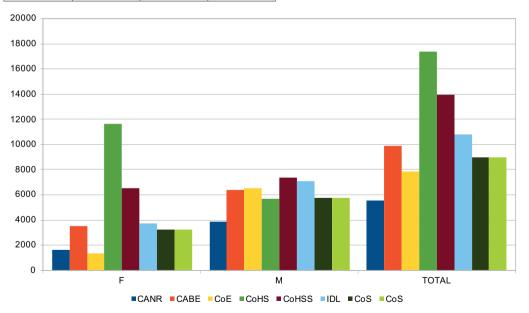
POST GRADUATE APPLICATION AND ADMISSION INFO BY COLLEGE AND GENDER

COLLEGE		APPLIED		C	QUALIFIE)		ADMITTE)	NE	NEW ENTRANT			CURRENT GRADUATE STUDENT POPULATION	
	F	М	Т	F	М	Т	F	М	Т	F	М	Т	F	М	Т
CANR	59	147	185	33	126	159	33	127	160	25	77	102	66	187	253
CABE	218	622	840	190	549	739	189	549	738	155	446	601	232	689	921
COE	142	651	793	101	436	537	103	443	546	80	303	383	115	449	564
CHS	257	413	670	175	267	442	176	269	445	129	194	323	185	288	473
CoHSS	483	1029	1512	390	814	1204	391	823	1214	297	580	877	508	972	1480
IDL	1434	2912	4346	1360	2703	4063	1372	2730	4102	1100	2103	3203	1426	2564	3990
CoS	196	431	627	141	299	440	143	302	445	97	225	322	161	347	508
TOTAL	2789	6205	8973	2390	5194	7584	2407	5243	7650	1883	3928	5811	2693	5496	8189
PERCENTAGE	31%	69%	100%	32%	68%	100%	31%	69%	100%	32%	68%	100%	33%	67%	100%

STUDENT ENROLMENT BY COLLEGE, FACULTY AND GENDER

		GEN	IDER	
COLLEGE	FACULTY	F	М	TOTAL
	Agriculture	870	2555	3425
ERICULTURE AND NATURAL RESOURCES IT AND BUILD ENVIRONMENT GINEERING FALTH SCIENCES STITUTE OF DISTANCE LEARNING SIENCES	Renewable Natural Resources	762	1325	2087
	TOTAL	1632	3880	5512
	Art	1332	2172	3504
ADT AND DUM DEAN/IDONAFAIT	Built Environment	870 2555 762 1325 1632 3880	4198	
ART AND BUILD ENVIRONMENT	Educational Studies	851	1336	2187
	TOTAL	3521	6368	9889
	Civil And Geo-Engineering	471	2160	2631
ENGINEERING	Electrical And Computer Engineering	311	1580	1891
ENGINEERING	Mechanical And Chemical Engineering	589	2778	3367
	TOTAL	1371	6518	7889
	Allied Health Sciences	9523	3205	12728
	Pharmacy and Pharmaceutical Sciences	912	1216	2128
LIEALTH COIFNOED	KNUST School of Medicine and Dentistry	1101	1106	2166
HEALTH SCIENCES	School of Public Health	86	87	173
	School of Veterinary Medicine	48	131	179
	TOTAL	11670	5704	17374
	KNUST School of Business	2452	3034	5486
LILIMANUTUS AND OCCIAL COURNOS	Law	416	427	843
HUMANTHES AND SOCIAL SCIENCES	Social Sciences	3684	3919	7603
	TOTAL	6552	7380	13932
INSTITUTE OF DISTANCE LEARNING	Institute of Distance Learning	3727	7086	10813
00 51 050	Biosciences	1896	1875	3771
SCIENCES	Physical and Computational Sciences	1324	3854	5178
	TOTAL	3220	5729	8949

COLLEGE	F	М	TOTAL
CANR	1632	3880	5512
CABE	3521	6368	9889
CoE	1371	6518	7889
CHS	11670	5704	17374
CoHSS	6552	7380	13932
IDL	3727	7086	10813
CoS	3220	5729	8949
TOTAL	31693	42665	74358



▼ Figure 5: Student enrolment by gender, college and faculty

UNDERGRADUATE ENROLMENT OF GHANAIAN STUDENTS

0011505	EAGULEY.		GENDER	
COLLEGE	FACULTY	M	F	TOTAL
AGRICULTURE AND NATURAL	Agriculture	822	2419	3241
RESOURCES	Renewable Natural Resources	741	1264	2005
	Art	1270	2047	3317
ART AND BUILT ENVIRONMENT	Built Environment	1157	2281	3438
	Educational Studies	851	1336	2187
	Civil And Geo-Engineering	389	1859	2248
ENGINEERING	Electrical And Computer Engineering	296	1492	1788
	Mechanical And Chemical Engineering	552	2607	3159
	Allied Health Sciences	9471	3157	12628
LIEALTH COUNTY	Pharmacy and Pharmaceutical Sciences	793	1100	1893
HEALTH SCIENCES	KNUST School of Medicine and Dentistry	987	941	1928
	School of Veterinary Medicine	45	124	169
	KNUST School of Business	2031	2394	4425
HUMANITIES AND SOCIAL SCIENCES	Law	386	397	783
	Social Sciences	3588	3595	7183
INSTITUTE OF DISTANCE LEARNING	Institute of Distance Learning	2301	4523	6824
COLENOE	Biosciences	1787	1742	3529
SCIENCE	Physical and Computational Sciences	1254	M F TO 822 2419 3 741 1264 2 1270 2047 3 1157 2281 3 851 1336 2 389 1859 2 296 1492 1 552 2607 3 9471 3157 1 793 1100 1 987 941 1 45 124 2 2031 2394 4 386 397 3588 3595 7 2301 4523 6 1787 1742 3 1254 3613 4	4867
TOTAL		28721	36891	65612

POST GRADUATE ENROLMENT OF GHANAIAN STUDENTS

		GEN	IDER	
College	Faculty	F	M	TOTAL
AGRICULTURE AND NATURAL RESOURCES	Agriculture	43	123	166
AGNICULTURE AND INATURAL RESOURCES	Renewable Natural Resources	20	61	81
ART AND BUILT ENVIRONMENT	Art	56	122	178
ANT AND BOILT ENVIRONMENT	Built Environment	171	559	730
	Civil And Geo-Engineering	F M 43 123 20 61 56 122	294	
ENGINEERING	Electrical And Computer Engineering	4	51	55
	Mechanical And Chemical Engineering	29	105	134
	Allied Health Sciences	28	38	66
HEALTH SCIENCES	Pharmacy and Pharmaceutical Sciences	41	81	122
HEALIN SCIENCES	KNUST School of Medicine and Dentistry	28	78	106
	School of Public Health	84	84	168
	KNUST School of Business	410	628	1038
HUMANITIES AND SOCIAL SCIENCES	Law	14	27	41
	Social Sciences	83	314	397
INSTITUTE OF DISTANCE LEARNING	Institute of Distance Learning	1425	2560	3985
COLEMO	Biosciences	91	114	205
SCIENCE	Physical and Computational Sciences	56 122 171 559 55 239 4 51 29 105 28 38 41 81 28 78 84 84 410 628 14 27 83 314 1425 2560 91 114 64 227	291	
TOTAL		2646	5411	8057

ENROLMENT BY INTERNATIONAL STUDENTS

		GEN	NDER	
College	Faculty	F	М	TOTAL
ERICULTURE AND NATURAL RESOURCES ET AND BUILT ENVIRONMENT EGINEERING EMANITIES AND SOCIAL SCIENCES ESTITUTE OF DISTANCE LEARNING EIENCE	Agriculture	5	13	18
AGRICULTURE AND NATURAL RESOURCES	Renewable Natural Resources	1	0	1
ADT AND BUILT ENVIRONMENT	Art	6	3	9
ANT AND BOILT ENVIRONMENT	Built Environment	10	20	30
	Civil And Geo-Engineering	27	62	89
ENGINEERING	Electrical And Computer Engineering	11	37	48
	Mechanical And Chemical Engineering	8	66	74
IGINEERING EALTH SCIENCES UMANITIES AND SOCIAL SCIENCES	Allied Health Sciences	24	10	34
	Pharmacy and Pharmaceutical Sciences	78	35	113
HEALTH SCIENCES	KNUST School of Medicine and Dentistry	86	46	119
	School of Public Health	2	3	5
	School of Veterinary Medicine	3	7	10
	KNUST School of Business	11	12	23
HUMANITIES AND SOCIAL SCIENCES	Law	16	3	19
	Social Sciences	13	10	23
INSTITUTE OF DISTANCE LEARNING	Institute of Distance Learning	1	3	4
SCIENCE	Biosciences	18	19	37
SOIEINGE	Physical and Computational Sciences	6	5 13 1 0 6 3 10 20 27 62 11 37 8 66 24 10 78 35 86 46 2 3 3 7 11 12 16 3 13 10 1 3 18 19 6 14	20
TOTAL		326	363	676

ENROLMENT BY STUDENTS BY NATIONALITY

Country	F	М	Total
Australia	0	1	1
Benin	5	9	14
Botswana	1	0	1
Burkina Faso	12	9	21
Burundi	1	1	2
Cameroon	36	28	64
Central African Republic	1	1	2
China	0	1	1
Congo	1	3	4
Congo, DR	0	3	3
Côte D'Ivoire	7	4	11
Equatorial Guinea	1	0	1
Ethiopia	0	2	2
France	0	4	4
Gabon	0	1	1
Gambia	4	29	33
Germany	4	2	6
Ghana	31370	42303	73673
Greece	0	1	1
India	1	0	1
Ireland	0	1	1
Italy	1		1
Kenya	5	4	9
Lebanon	0	2	2

Country	F	M	Total
Liberia	1	11	12
Libyan Arab Jamahiriya	1	0	1
Malawi	2	3	5
Mali	3	1	4
Namibia	1	2	3
Netherlands	0	1	1
Niger	1	9	10
Nigeria	210	203	413
Pakistan		2	2
Rwanda	6	5	11
Senegal	2	0	2
Sierra Leone	7	15	22
South Africa	0	1	1
Sudan	1	2	3
Swaziland	0	1	1
Tanzania	1	3	4
Togo	0	1	1
Uganda	3	7	10
United Kingdom	2	1	3
United States	3	2	5
Zambia	2	0	2
Zimbabwe	5	4	9
Total Result	31701	42683	74384

UNDERGRADUATE ENROLMENT OF INTERNATIONAL STUDENTS

Callaga	Facility	GENDER		TOTAL
College	Faculty	F	М	TOTAL
AGRICULTURE AND NATURAL RESOURCES	Agriculture	3	10	13
ART AND BUILT ENVIRONMENT	Art	3	3	6
ANT AND BUILT ENVIRONMENT	Built Environment	8	12	20
	Civil And Geo-Engineering	5	30	35
ENGINEERING	Electrical And Computer Engineering	10	30	40
	Mechanical And Chemical Engineering	4	51	55
	Allied Health Sciences	24	10	34
HEALTH SCIENCES	Pharmacy and Pharmaceutical Sciences	78	32	110
HEALIN SCIENCES	KNUST School of Medicine and Dentistry	84	45	116
	School of Veterinary Medicine	3	7	10
	KNUST School of Business	11	11	22
HUMANITIES AND SOCIAL SCIENCES	Law	15	2	17
	Social Sciences	13	9	22
SCIENCE	Biosciences	14	15	29
SOIENGE	Physical and Computational Sciences	3 3 3 8 12 5 30 10 30 4 51 24 10 78 32 84 45 3 7 11 11 11 15 2 13 9 14 15 4 12	16	
TOTAL		279	279	558

POST GRADUATE ENROLMENT OF INTERNATIONAL STUDENTS

		GENDER F M 2 3 1 0 3 0 2 8 22 32 0 7 4 15 0 3 1 0 2 3 0 1 1 1 0 1 1 1 0 1		
College	Faculty	F	М	TOTAL
AGRICULTURE AND NATURAL RESOURCES	Agriculture	2	3	5
AGRICULTURE AND NATURAL RESOURCES	Renewable Natural Resources	1	0	1
ADT AND DUM T ENVIDONMENT	Art	3	0	3
ART AND BUILT ENVIRONMENT	Built Environment	2	8	10
	Civil And Geo-Engineering	22	32	54
ENGINEERING	Electrical And Computer Engineering	0	7	8
	Mechanical And Chemical Engineering	4	15	19
	Pharmacy and Pharmaceutical Sciences	0	3	3
HEALTH SCIENCES	KNUST School of Medicine and Dentistry	1	0	1
	School of Public Health	2	3	5
	KNUST School of Business	0	1	1
HUMANITIES AND SOCIAL SCIENCES	Law	1	1	2
	Social Sciences	0	1	1
INSTITUTE OF DISTANCE LEARNING	Institute of Distance Learning	1	3	4
	Biosciences	4	4	8
SCIENCE	Physical and Computational Sciences	2 8 22 32 0 7 4 15 0 3 1 0 0 2 3 0 1 1 1 1 1 0 1 1 1 1 1 1 1 1 1 1 1 1	4	
TOTAL		45	83	129

GENDER DISTRIBUTION (JUNIOR STAFF)

COLLEGE			JU	JUNIOR STAFF		
COLLEGE	FACULTY	CURRENT DEPARTMENT	М	F	Т	
		Academic Affairs	0	1	1	
		Accra Guesthouse	6	5	11	
		Admissions Office	1	0	1	
		Africa Hall	3	2	5	
		Catholic Chaplaincy	0	1	1	
		Community Centre	1	0	1	
		Dean of Students	9	7	16	
		Development Office	2	1	3	
		Environmental Quality Unit	70	6	76	
		Estate Organisation	14	9	23	
		Examinations Office	1	0	1	
		Finance Office	2	1	3	
		General Administration	4	3	7	
		Grounds and Gardens	15	5	20	
		Independence Hall	6	0	6	
		International Programmes Office	0	1	1	
		KNUST Basic Schools	11	21	32	
		KNUST Day Care Centre	1	0	1	
		Legal Services	2	0	2	
		Library	12	10	22	
		Maintenance	49	2	51	
		Photocopy Unit	4	0	4	
		Printing Press	9	4	13	
		Procurement Office	3	0	3	

		CURRENT DEPARTMENT		NIOR STA	AFF
COLLEGE	FACULTY	CURRENT DEPARTMENT	М	F	Т
		Protestant Chaplaincy	1	0	1
		Quality Assurance and Planning Unit	0	1	1
		Queen Elizabeth II Hall	4	0	4
		Registrar's Office	1	0	1
		Republic Hall	5	1	6
		School of Graduate Studies	1	0	1
		Security Service	184	12	196
		Senior Staff Club	4	4	8
		Sports Directorate	7	0	7
		Spring Hostel	1	0	1
		Steven Paris Hostel	3	0	3
		Student Affairs	1	0	1
		Swimming Pool	1	0	1
		Transport	6	0	6
		UITS	0	2	2
		Unity Hall	6	0	6
		University Hall	9	0	9
		University Hospital	19	18	37
		University J.H.S.	1	0	1
		University Primary School	0	1	1
		University Relations Office	0	1	1
		University Stores	0	1	1
		Vice-Chancellor's Office	1	0	1
	Total		480	120	600

	FACULTY	CURRENT DEPARTMENT		JUNIOR STAFF			
COLLEGE				F	Т		
		Bureau of Integrated Rural Development	2	1	3		
		Provost's Office - College of Agriculture and Natural Resources	5	2	7		
		Total	7	3	10		
		Agricultural Economics, Agribusiness and Extension	1	0	1		
		Agricultural Research Station	8	3	11		
Agriculture and Natural		Animal Science	5	0	5		
Resources	Agriculture	Crop and Soil Sciences	7	0	7		
		Horticulture	6	0	6		
		KNUST Dairy/Beef Cattle Research Station	6	2	8		
		Total (Department)	33	5	38		
	Renewable Natural Resources	Dean's Office - Faculty of Renewable Natural Resources	6	0	6		
		Total (Department)	6	0	6		
	Total (Faculty)		46	8	54		
		Provost's Office - College of Art and Built Environment	9	3	12		
		Total	9	3	12		
		Communication Design	2	1	3		
		Industrial Art	3	0	3		
	Art	Painting and Sculpture	4	2	6		
Art and Built Environment		Publishing Studies	1	0	1		
Art and built environment		Total (Department)	10	3	13		
		Architecture	1	0	1		
		Centre for Settlement Studies	5	0	5		
	Built Environment	Construction Technology and Management	3	0	3		
		Land Economy	1	0	1		
		Total (Department)	10	0	10		

	EA OLU TV	CURRENT REPARTMENT	JUNIOR STAFF			
COLLEGE	FACULTY	CURRENT DEPARTMENT	М	F	т	
	Educational Ottodica	Educational Innovations in Science and Technology	1	0	1	
	Educational Studies	Total (Department)	1	0	1	
	Total (Faculty)		30	6	36	
		Provost's Office - College of Engineering	8	4	12	
		Technology Consultancy Centre	1	0	1	
		Total (Department)	9	4	13	
	0: 1. 10. 5 :	Geomatic Engineering	2	0	2	
	Civil and Geo-Engineering	Total (Department)	2	0	2	
Engineering		Agricultural and Biosystems Engineering	2	0	2	
		Chemical Engineering	0	1	1	
	Mechanical and Chemical Engineering	Mechanical Engineering	2	0	2	
		Total (Department)	4	1	5	
	Total (Faculty)		15	5	20	
		Hale and Hearty Sports Centre	1	0	1	
		Provost's Office - College of Health Sciences	9	3	12	
		Total	10	3	13	
Health Sciences		Dean's Office - Faculty of Allied Health Sciences	3	2	5	
	Allied Health Sciences	Sports and Exercise Science	1	0	1	
		Total (Department)	4	2	6	

0011505	FACULTY	OURDENIT DEDARTMENT	JUNIOR STAFF			
COLLEGE		CURRENT DEPARTMENT		F	Т	
		Anatomy	4	0	4	
	_	Behavioural Sciences	1	0	1	
		Clinical Students Hostel - KATH	12	0	12	
	KNUST School of Medicine and Dentistry	Dean's Office - KNUST School of Medicine and Dentistry	2	0	2	
		Obstetrics and Gynaecology	1	0	1	
		Physiology	1	0	1	
	Pharmacy and Pharmaceutical Sciences	Total (Department)	21	0	21	
		Pharmaceutical Chemistry	1	1	2	
		Pharmaceutics	1	0	1	
		Pharmacognosy	2	0	2	
		Pharmacology	1	0	1	
		Pharmacy Practice	2	0	2	
		Total (Department)	7	1	8	
		Dean's Office - School of Public Health	1	0	1	
	School of Public Health	Total (Department)	1	0	1	
	Total (Faculty)		43	6	49	
		Provost's Office - College of Humanities and Social Sciences	2	4	6	
		Total	2	4	6	
		Centre for Cultural and African Studies	1	0	1	
Humanities and Social		Total (Department)	1	0	1	
Sciences	IANUAT O L. L. (D. :	Dean's Office - KNUST School of Business	0	1	1	
	KNUST School of Business	Total (Department)	0	1	1	
		Dean's Office - Faculty of Law	0	1	1	
	Law	Total (Department)	0	1	1	

0011505	FACILITY	CURRENT REPARTMENT	JUI	JUNIOR STAFF			
COLLEGE	FACULTY	CURRENT DEPARTMENT	М	F	Т		
		Dean's Office - Faculty of Social Sciences	1	2	3		
	Social Sciences	Geography and Rural Development	1	0	1		
		Total (Department)	2	2	4		
Total (Faculty)		5	8	13			
		Institute of Distance Learning	3	1	4		
Institute of Distance Learning		Total (Department)	3	1	4		
	Total (Faculty)		3	1	4		
		Provost's Office - College of Science	6	4	10		
		Total (Department)	6	4	10		
	Biosciences	Biochemistry and Biotechnology	2	1	3		
		Botanical Gardens	4	0	4		
		Dean's Office - Faculty of Biosciences	0	1	1		
Colones		Optometry and Visual Science	1	0	1		
Science		Theoretical and Applied Biology	1	0	1		
		Total (Department)	8	2	10		
		Chemistry	1	0	1		
	Physical and Computational Sciences	Physics	1	0	1		
		Total (Department)	2	0	2		
	Total (Faculty)		16	6	22		
Total College			638	160	798		

GENDER DISTRIBUTION (SENIOR STAFF)

COLLEGE			SE	SENIOR STAFF			
	FACULTY	CURRENT DEPARTMENT	М	F	т		
		Academic Affairs	1	0	1		
		Accra Guesthouse	2	7	9		
		Admissions Office	3	0	3		
		Affiliations Office	0	1	1		
		Africa Hall	6	3	9		
		Centre for Business Development	0	1	1		
		Dean of Students	5	2	7		
		Development Office	12	3	15		
		Environmental Quality Unit	6	0	6		
		Estate Organisation	4	2	6		
		Examinations Office	1	1	2		
		Finance Office	9	10	19		
		Fire Preventive Unit	7	0	7		
		General Administration	8	2	10		
		Grounds and Gardens	3	1	4		
		GUSSS Secretariat	2	1	3		
		HRD	7	3	10		
		Independence Hall	5	1	6		
		Internal Audit	6	3	9		
		International Programmes Office	0	1	1		
		KNUST Basic Schools	7	20	27		
		KNUST Counselling Centre	0	1	1		
		KNUST Obuasi Campus	0	1	1		

COLLEGE	EA OLU EV	OUDDEN'T DEDARTMENT	SE	SENIOR STAFF			
COLLEGE	FACULTY	CURRENT DEPARTMENT	М	F	Т		
		Legal Services	1	2	3		
		Library	18	17	35		
		Maintenance	52	0	52		
		Office of Grants and Research	1	0	1		
		Photocopy Unit	4	2	6		
		Post Graduate Hostel	1	1	2		
		Printing Press	16	5	21		
		Procurement Office	4	2	6		
		Protestant Chaplaincy	2	0	2		
		Quality Assurance and Planning Unit	0	2	2		
		Queen Elizabeth II Hall	6	1	7		
		Registrar's Office	4	0	4		
		Republic Hall	8	1	9		
		School of Graduate Studies	1	4	5		
		Security Service	50	8	58		
		Senior Staff Club	2	3	5		
		Sports Directorate	3	0	3		
		Spring Hostel	2	0	2		
		Steven Paris Hostel	1	0	1		
		Student Affairs	0	1	1		
		Transport	6	2	8		
		UITS	15	1	16		
		Unity Hall	4	1	5		
		University Hall	7	2	9		
		University Hospital	57	88	145		

COLLEGE	FACULTY	OUDDENIT DEDARENT	SENIOR STAFF			
COLLEGE		CURRENT DEPARTMENT	М	F	т	
		University J.H.S.	49	24	73	
		University Primary School	25	51	76	
		University Relations Office	1	3	4	
		University Stores	1	1	2	
		Vice-Chancellor's Office	6	3	9	
		Wilkado Hostel	1	0	1	
	Total		442	289	731	
		Bureau of Integrated Rural Development		1	1	
		Provost's Office - College of Agriculture and Natural Resources	14	7	21	
		Total	14	8	22	
	Agriculture	Agricultural Economics, Agribusiness and Extension		1	1	
		Agricultural Research Station	5	1	6	
		Animal Science	4	1	5	
Agriculture and Natural		Crop and Soil Sciences	9	3	12	
Resources	Agriculture	Dean's Office - Faculty of Agriculture	3	2	5	
		Horticulture	7	0	7	
		KNUST Dairy/Beef Cattle Research Station	2	0	2	
		Total (Department)	30	8	38	
		Agroforestry	0	1	1	
	Renewable Natural Resources	Dean's Office - Faculty of Renewable Natural Resources	4	3	7	
	Heliewabie Natural Nesources	Forest Resources Technology	1	1	2	
		Silviculture and Forest Management	2	0	2	

COLLEGE	FACULTY	OURDENT REPARTMENT	SENIOR STAFF			
COLLEGE		CURRENT DEPARTMENT	М	F	т	
		Wildlife and Range Management	1	2	3	
		Wood Science and Technology	2	1	3	
		Total (Department)	10	8	18	
	Total (Faculty)		54	24	78	
		Provost's Office - College of Art and Built Environment	12	4	16	
		Total	12	4	16	
		Communication Design	6	1	7	
	Art	Dean's Office - Faculty of Art	0	2	2	
		Industrial Art	7	5	12	
		Painting and Sculpture	4	0	4	
		Publishing Studies	4	2	6	
		Total (Department)	21	10	31	
		Architecture	0	1	1	
Art and Built Environment		Centre for Settlement Studies	3	1	4	
		Construction Technology and Management	3	0	3	
	Built Environment	Dean's Office - Faculty of Built Environment	0	1	1	
		Land Economy	0	1	1	
		Planning	1	1	2	
		Total (Department)	7	5	12	
		Dean's Office - Faculty of Educational Studies	1	0	1	
	Educational Studies	Educational Innovations in Science and Technology	0	1	1	
		Total (Department)	1	1	2	
	Total (Faculty)		41	20	61	

COLLEGE	EA OLU TV	OUDDENT DEDARTMENT	SE	SENIOR STAFF			
COLLEGE	FACULTY	CURRENT DEPARTMENT	М	F	Т		
		Provost's Office - College of Engineering	18	3	21		
		Technology Consultancy Centre	1	1	2		
		Total	19	4	23		
		Civil Engineering	5	0	5		
		Dean's Office - Faculty of Civil and Geo-Engineering	0	1	1		
	0.1. 10. 5	Geological Engineering	1	2	3		
	Civil and Geo-Engineering	Geomatic Engineering	4	5	9		
		Petroleum Engineering	5	1	6		
		Total (Department)	15	9	24		
	Electrical and Computer Engineering	Computer Engineering	1	2	3		
Engineering		Electrical and Electronic Engineering	6	2	8		
		Telecommunications Engineering	2	1	3		
		Total (Department)	9	5	14		
		Agricultural and Biosystems Engineering	3	1	4		
		Chemical Engineering	4	1	5		
	Mechanical and Chemical Engineering	Dean's Office - Faculty of Mechanical and Chemical Engineering	0	1	1		
		Materials Engineering	0	2	2		
		Mechanical Engineering	13	0	13		
		Total (Department)	20	5	25		
	Total (Faculty)		63	23	86		

0011505	5101W 514	CURRENT DEPARTMENT	SENIOR STAFF			
COLLEGE	FACULTY		М	F	т	
		Central Laboratory	3	1	4	
		Hale and Hearty Sports Centre	1	0	1	
		Provost's Office - College of Health Sciences	12	3	15	
		Total	16	4	20	
		Dean's Office - Faculty of Allied Health Sciences	0	1	1	
	Allied Health Sciences	Medical Diagnostics	2	1	3	
	Allied Health Sciences	Nursing	0	1	1	
		Total (Department)	2	3	5	
		Anatomy	3	2	5	
		Behavioural Sciences	1	1	2	
		Child Health	0	1	1	
Health Sciences		Clinical Microbiology	1	1	2	
		Clinical Students Hostel - KATH	9	1	10	
		Dean's Office - KNUST School of Medicine and Dentistry	5	4	9	
		Eye, Ear, Nose And Throat	1	1	2	
	KNUST School of Medicine and Dentistry	Medicine	0	1	1	
		Molecular Medicine	3	1	4	
		Obstetrics and Gynaecology	1		1	
		Pathology	0	1	1	
		Physiology	0	1	1	
		Simulation Centre	4	0	4	
		Surgery	1	0	1	
		Total (Department)	29	15	44	

0011505	54.011.77	OUDDENIT DEDARTMENT	SENIOR STAFF			
COLLEGE	FACULTY	CURRENT DEPARTMENT	M	F	Т	
		Dean's Office - Faculty of Pharmacy and Pharm. Sciences	2	1	3	
		Herbal Medicine	1	2	3	
		Pharmaceutical Chemistry	2	2	4	
	Dhawsaay, and Dhawsaay, tigal Caignaga	Pharmaceutics	5	1	6	
	Pharmacy and Pharmaceutical Sciences	Pharmacognosy	2	0	2	
		Pharmacology	5	0	5	
		Pharmacy Practice	0	1	1	
	School of Public Health	Total (Department)	17	7	24	
		Centre for Disability and Rehabilitation Studies	2	1	3	
		Dean's Office - School of Public Health	0	1	1	
		Total (Department)	2	2	4	
	Cohool of Vetorinon, Medicine	School of Veterinary Medicine	3	1	4	
	School of Veterinary Medicine	Total (Department)	3	1	4	
	Total (Faculty)		69	32	101	
		Provost's Office - College of Humanities and Social Sciences	14	6	20	
		Total	14	6	20	
		Centre for Cultural and African Studies	3	2	5	
		Total (Department)	3	2	5	
Humanities and Social		Accounting and Finance	1	0	1	
Sciences		Dean's Office - KNUST School of Business	3	4	7	
	KNUST School of Business	Human Resource and Organisational Development	0	1	1	
	KINDS I SCHOOL OF BUSINESS	Marketing and Corporate Strategy	0	1	1	
		Supply Chain and Information Systems	0	1	1	
		Total (Department)	4	7	11	

2011 525	FACULTY	OUDDENT DEDARTMENT	SENIOR STAFF				
COLLEGE		CURRENT DEPARTMENT	М	F	Т		
	Law	Dean's Office - Faculty of Law	6	4	10		
	Law	Total (Department)	6	4	10		
		Dean's Office - Faculty of Social Sciences	2	3	5		
		Economics	1	1	2		
		History and Political Studies	0	1	1		
	Social Sciences	Modern Languages	1	0	1		
		Religious Studies	0	1	1		
		Sociology and Social Work	0	1	1		
		Total (Department)	4	7	11		
	Total (Faculty)		31	26	57		
		Institute of Distance Learning	6	8	14		
Institute of Distance Learning		Total (Department)	6	8	14		
2009	Total (Faculty)		6	8	14		
		Provost's Office - College of Science	11	3	14		
		Total (Department)	11	3	14		
		Biochemistry and Biotechnology	5	1	6		
Science		Environmental Science	0	1	1		
Science	Pieceiro	Food Science and Technology	3	3	6		
	Biosciences	Optometry and Visual Science	0	2	2		
		Theoretical and Applied Biology	5	2	7		
		Total (Department)	13	9	22		

GENDER DISTRIBUTION (SENIOR STAFF)

COLLEGE	FACULTY	CURRENT DEPARTMENT	SENIOR STAFF				
		CORRENT DEPARTMENT	М	F	Т		
		Chemistry	5	4	9		
		Computer Science	3	1	4		
		Mathematics	1	1	2		
	Physical and Computational Sciences	Physics	9	2	11		
		Statistics and Actuarial Science	0	1	1		
		Total (Department)	18	9	27		
	Total (Faculty)		42	21	63		
Total College			748	443	1191		

GENDER DISTRIBUTION SENIOR MEMBER -(ACADEMIC)

COLLEGE	FACULTY	CURRENT DEPARTMENT	SENIOR MEMBEI (ACADEMIC)				
			М	F	Т		
		KNUST Basic Schools	0	1	1		
		Library	5	2	7		
	Total		5	3	8		
		Bureau of Integrated Rural Development	6	2	8		
		Provost's Office - College of Agriculture and Natural Resources	1	0	1		
		Total	7	2	9		
	Agriculture	Agricultural Economics, Agribusiness and Extension	14	1	15		
		Animal Science	6	2	8		
		Crop and Soil Sciences	13	2	15		
		Horticulture	7	5	12		
		KNUST Dairy/Beef Cattle Research Station	2	0	2		
Agriculture and Natural Resources		Total (Department)	42	10	52		
		Agroforestry	5	1	6		
		Fisheries and Watershed Management	8	2	10		
		Forest Resources Technology	8	2	10		
	Renewable Natural Resources	Silviculture and Forest Management	5	2	7		
		Wildlife and Range Management	6	0	6		
		Wood Science and Technology	3	0	3		
		Total (Department)	35	7	42		
	Total (Faculty)		84	19	103		

COLLEGE	FACULTY	CURRENT DEPARTMENT		SENIOR MEMBER (ACADEMIC)				
			M	F	Т			
		Provost's Office - College of Art and Built Environment	1	0	1			
		Total	1	0	1			
		Communication Design	10	2	12			
		Industrial Art	22	5	27			
	Art	Painting and Sculpture	14	1	15			
		Publishing Studies	9	2	11			
		Total (Department)	55	10	65			
		Architecture	15	2	17			
Art and Built Environment		Centre for Settlement Studies	5	2	7			
		Construction Technology and Management	17	1	18			
	Built Environment	Land Economy	11	0	11			
		Planning	16	5	21			
		Total (Department)	64	10	74			
		Dean's Office - Faculty of Educational Studies	1	0	1			
	Educational Studies	Educational Innovations in Science and Technology	4	5	9			
		Total (Department)	5	5	10			
	Total (Faculty)		125	25	150			

COLLEGE	FACULTY	CURRENT DEPARTMENT	SENIOR MEMBER (ACADEMIC)				
			М	F	Т		
		Provost's Office - College of Engineering	0	1	1		
		Technology Consultancy Centre	3	0	3		
		Total	3	1	4		
		Civil Engineering	21	1	22		
		Geological Engineering	7	0	7		
	Civil and Geo-Engineering	Geomatic Engineering	13	0	13		
		Petroleum Engineering	8	0	8		
		Total (Department)	49	1	50		
Engineering	Electrical and Computer Engineering	Computer Engineering	13	1	14		
Engineering		Electrical and Electronic Engineering	8	0	8		
		Telecommunications Engineering	7	0	7		
		Total (Department)	28	1	29		
		Agricultural and Biosystems Engineering	13	0	13		
		Chemical Engineering	10	4	14		
	Mechanical and Chemical Engineering	Materials Engineering	7	2	9		
		Mechanical Engineering	21	3	24		
		Total (Department)	51	9	60		
	Total (Faculty)		131	12	143		
		Central Laboratory	1	0	1		
		Total (Department)	1	0	1		
Health Sciences		Medical Diagnostics	8	1	9		
nealth Sciences	Allied Health Sciences	Nursing	5	5	10		
	Allieu rieditri Sciences	Sports and Exercise Science	3	1	4		
		Total (Department)	16	7	23		

COLLEGE	FACULTY	CURRENT DEPARTMENT	SENIOR MEMBER (ACADEMIC)			
			M	F	Т	
		Anaesthesiology and Intensive Care	3	0	3	
		Anatomy	3	1	4	
		Basic Diagnostic Oral Health	0	1	1	
		Behavioural Sciences	3	2	5	
		Child Health	9	1	10	
		Child Oral Health and Orthodontics	1	0	1	
		Clinical Microbiology	6	1	7	
		Community Dentistry	1	0	1	
		Community Health	3	0	3	
	KNUST School of Medicine and Dentistry	Eye, Ear, Nose And Throat	4	1	5	
		Medicine	11	3	14	
		Molecular Medicine	7	1	8	
		Obstetrics and Gynaecology	11	0	11	
		Oral and Maxillofacial Sciences	2	0	2	
		Pathology	3	0	3	
		Physiology	3	1	4	
		Radiology	2	0	2	
		Surgery	9	0	9	
		Total (Department)	81	12	93	
		Dean's Office - Faculty of Pharmacy and Pharm. Sciences	0	1	1	
		Pharmaceutical Chemistry	6	1	7	
	Pharmacy and Pharmaceutical Sciences	Pharmaceutics	9	3	12	
		Pharmacognosy	4	2	6	
		Pharmacology	8	2	10	

COLLEGE	FACULTY	CURRENT DEPARTMENT	SENIOR MEMBER (ACADEMIC)				
			М	F	Т		
		Pharmacy Practice	2	3	5		
		Total (Department)	29	12	41		
		Epidemiology and Biostatistics	2	0	2		
		Global and International Health	3	0	3		
	School of Public Health	Health Policy, Management and Economics	2	0	2		
	School of Public Health	Health Promotion and Education	3	1	4		
		Population, Family and Reproductive Health	2	0	2		
		Total (Department)	12	1	13		
		Anatomy and Physiology	2	0	2		
		Clinical Studies	1	1	2		
	Cabaal of Vetavinary Madiaina	Pathobiology	2	0	2		
	School of Veterinary Medicine	Public Health, Food Hygiene and Food Safety	2	0	2		
		School of Veterinary Medicine	1	0	1		
		Total (Department)	8	1	9		
	Total (Faculty)		147	33	180		
		Provost's Office - College of Humanities and Social Sciences	1	0	1		
		Total	1	0	1		
		Accounting and Finance	11	2	13		
Humanities and Social		Dean's Office - KNUST School of Business	0	1	1		
Sciences	IANLICE Calculated Division and	Human Resource and Organisational Development	4	4	8		
	KNUST School of Business	Marketing and Corporate Strategy	8	1	9		
		Supply Chain and Information Systems	9	2	11		
		Total (Department)	32	10	42		

GENDER DISTRIBUTION SENIOR MEMBER -(ACADEMIC)

COLLEGE	FACULTY	CURRENT DEPARTMENT	SENIOR MEMBER (ACADEMIC)			
			M	F	Т	
		Commercial Law	3	3	6	
	Low	Private Law	1	2	3	
	Law	Public Law	5	1	6	
		Total (Department)	9	6	15	
		Dean's Office - Faculty of Social Sciences	0	1	1	
		Economics	9	2	11	
		English	8	4	12	
		Geography and Rural Development	14	1	15	
	Social Sciences	History and Political Studies	9	1	10	
		Modern Languages	8	5	13	
		Religious Studies	12	0	12	
		Sociology and Social Work	13	3	16	
		Total (Department)	73	17	90	
	Total (Faculty)		115	33	148	

COLLEGE	FACULTY	CURRENT DEPARTMENT	SENIOR MEMBER (ACADEMIC)				
			M	F	T		
		Provost's Office - College of Science	1	0	1		
		Total	1	0	1		
		Biochemistry and Biotechnology	15	3	18		
		Environmental Science	6	0	6		
	Biosciences	Food Science and Technology	7	4	11		
		Optometry and Visual Science	9	3	12		
		Theoretical and Applied Biology	15	2	17		
Science		Total (Department)	52	12	64		
		Chemistry	14	3	17		
		Computer Science	12	0	12		
	Dharain all and Ones and the time I Only	Mathematics	15	0	15		
	Physical and Computational Sciences	Physics	20	0	20		
		Statistics and Actuarial Science	13	1	14		
		Total (Department)	74	4	78		
	Total (Faculty)		127	16	143		
Total College			734	141	875		

GENDER DISTRIBUTION (SENIOR MEMBER - ADMINISTRATIVE)

COLLEGE	FACULTY	CURRENT DEPARTMENT		SENIOR MEMBER (ADMINISTRATIVE)				
			M	F	Т			
		Academic Affairs	0	1	1			
		Admissions Office	0	1	1			
		Affiliations Office	0	1	1			
		Catholic Chaplaincy	1	0	1			
		Dean of Students	2	3	5			
		Development Office	6	2	8			
		Estate Organisation	1	1	2			
		Examinations Office	0	1	1			
		Finance Office	10	1	11			
		General Administration	1	2	3			
		GUSSS Secretariat	2	0	2			
		HRD	4	1	5			
		Internal Audit	2	0	2			
		International Programmes Office	0	1	1			
		KNUST Accra Office	1	0	1			
		KNUST Basic Schools	0	1	1			
		KNUST Counselling Centre	0	2	2			
		KNUST Obuasi Campus	1	0	1			
		Legal Services	2	2	4			
		Maintenance	0	1	1			
		Office of Grants and Research	0	2	2			
		Photocopy Unit	1	0	1			
		Printing Press	2	1	3			

COLLEGE	FACULTY	CURRENT DEPARTMENT	SENIOR MEMBER (ADMINISTRATIVE)				
			M	F	Т		
		Procurement Office	2	1	3		
		Protestant Chaplaincy	1	0	1		
		Quality Assurance and Planning Unit	2	2	4		
		Queen Elizabeth II Hall	0	1	1		
		Registrar's Office	1	1	2		
		School of Graduate Studies	3	0	3		
		Security Service	2	0	2		
		Sports Directorate	1	0	1		
		Student Affairs	0	1	1		
		UITS	10	0	10		
		Unity Hall	1	0	1		
		University Hospital	14	8	22		
		University Relations Office	2	1	3		
		University Stores	0	1	1		
	Total		75	40	115		
		Provost's Office - College of Agriculture and Natural Resources	2	1	3		
		Total	2	1	3		
	Agriculture	Dean's Office - Faculty of Agriculture	0	1	1		
Agriculture and Natural Resources	Agriculture	Total	0	1	1		
	Renewable Natural Resources	Dean's Office - Faculty of Renewable Natural Resources	0	1	1		
	neliewabie Natural nesources	Total	0	1	1		
	Total (College)		2	3	5		

COLLEGE	FACULTY	CURRENT DEPARTMENT		OR MEI	
			M	F	Т
		Provost's Office - College of Art and Built Environment	2	2	4
		Total	2	2	4
	A art	Dean's Office - Faculty of Art	0	1	1
	Art	Total	0	1	1
Art and Built Environment	Built Environment	Dean's Office - Faculty of Built Environment	0	1	1
	Built Environment	Total	0	1	1
	Educational Ottodica	Dean's Office - Faculty of Educational Studies	1	0	1
	Educational Studies	Total	1	0	1
	Total (College)		3	4	7
		Provost's Office - College of Engineering	4	0	4
Engineering		Total	4	0	4
	Total (College)		4	0	4
		Provost's Office - College of Health Sciences	3	1	4
		Total	3	1	4
	KALLICT Coloral of Madiaira and Doubleton	Dean's Office - KNUST School of Medicine and Dentistry	1	0	1
	KNUST School of Medicine and Dentistry	Total	1	0	1
	Di	Dean's Office - Faculty of Pharmacy and Pharm. Sciences	1	0	1
Health Sciences	Pharmacy and Pharmaceutical Sciences	Total	1	0	1
	School of Public Health	Dean's Office - School of Public Health	1	0	1
	School of Public Health	Total	1	0	1
	Cabaal of Votavinan Madiaina	School of Veterinary Medicine	1	0	1
	School of Veterinary Medicine	Total	1	0	1
	Total (College)		7	1	8

COLLEGE	FACULTY	CURRENT DEPARTMENT	SENIOR MEMBER (ADMINISTRATIVE)				
			М	F	Т		
		Provost's Office - College of Humanities and Social Sciences	3	1	4		
		Total	3	1	4		
	IZAU ICT Calanda f Duninga	Dean's Office - KNUST School of Business	1	1	2		
Humanities and Social Sciences	KNUST School of Business	Total	1	1	2		
	Carial Cairna	Dean's Office - Faculty of Social Sciences	1	0	1		
	Social Sciences	Total	1	0	1		
	Total (College)		5	2	7		
		Institute of Distance Learning	9	2	11		
Institute of Distance Learning		Total	9	2	11		
	Total (College)		9	2	11		
		Provost's Office - College of Science	5	1	6		
Science		Total	5	1	6		
	Total (College)		5	1	6		
Total College			110	53	163		

AGE DISTRIBUTION

ALL STAFF

Staff Type	<= 30 Yrs	31-40 Yrs	41-50 Yrs	51-60 Yrs	61 + Yrs	Total
Junior Staff	9	175	349	265	0	798
Senior Member (Academic)	6	212	269	294	102	883
Senior Member (Administrative)	3	29	65	67	0	164
Senior Staff	54	408	386	342	1	1,191
GRAND TOTAL	72	824	1,069	968	103	3,036

GENDER: MALE

Staff Type	<= 30 Yrs	31-40 Yrs	41-50 Yrs	51-60 Yrs	61 + Yrs	Total
Senior Member (Administrative)	2	19	38	52	0	111
Senior Member (Academic)	5	166	230	250	90	741
Junior Staff	6	132	274	226	0	638
Senior Staff	32	217	259	239	1	748
GRAND TOTAL	45	534	801	767	91	2,238

GENDER: FEMALE

Staff Type	<= 30 Yrs	31-40 Yrs	41-50 Yrs	51-60 Yrs	61 + Yrs	Total
Senior Member (Administrative)	1	10	27	15	0	53
Senior Member (Academic)	1	46	39	44	12	142
Junior Staff	3	43	75	39	0	160
Senior Staff	22	191	127	103	0	443
GRAND TOTAL	27	290	268	201	12	798

AGE DISTRIBUTION OF STAFF (COLLEGES)

AGRICULTURE AND NATURAL RESOURCES

Staff Type	<= 30 Yrs	31-40 Yrs	41-50 Yrs	51-60 Yrs	61 + Yrs	Total
Junior Staff	0	2	19	33	0	54
Senior Member (Academic)	0	30	26	31	16	103
Senior Member (Administrative)	0	0	1	4	0	5
Senior Staff	3	26	30	19	0	78
GRAND TOTAL	3	58	76	87	16	240

ART AND BUILT ENVIRONMENT

Staff Type	<= 30 Yrs	31-40 Yrs	41-50 Yrs	51-60 Yrs	61 + Yrs	Total
Junior Staff	0	8	16	12	0	36
Senior Member (Academic)	0	27	50	56	18	151
Senior Member (Administrative)	0	1	3	3	0	7
Senior Staff	2	19	14	25	0	60
GRAND TOTAL	2	55	83	96	18	254

ENGINEERING

Staff Type	<= 30 Yrs	31-40 Yrs	41-50 Yrs	51-60 Yrs	61 + Yrs	Total
Junior Staff	0	2	9	9	0	20
Senior Member (Academic)	3	51	24	45	21	144
Senior Member (Administrative)	0	1	0	3	0	4
Senior Staff	7	27	24	26	0	84
GRAND TOTAL	10	81	57	83	21	252

HEALTH SCIENCES

Staff Type	<= 30 Yrs	31-40 Yrs	41-50 Yrs	51-60 Yrs	61 + Yrs	Total
Junior Staff	0	5	24	20	0	49
Senior Member (Academic)	0	35	64	64	22	185
Senior Member (Administrative)	0	0	3	4	0	7
Senior Staff	6	36	27	33	0	102
GRAND TOTAL	6	76	118	121	22	343

HUMANITIES AND SOCIAL SCIENCES

Staff Type	<= 30 Yrs	31-40 Yrs	41-50 Yrs	51-60 Yrs	61 + Yrs	Total
Junior Staff	1	2	6	4	0	13
Senior Member (Academic)	2	37	56	44	9	148
Senior Member (Administrative)	0	1	2	4	0	7
Senior Staff	2	17	17	19	1	56
GRAND TOTAL	5	57	81	71	10	224

SCIENCE

Staff Type	<= 30 Yrs	31-40 Yrs	41-50 Yrs	51-60 Yrs	61 + Yrs	Total
Junior Staff	0	4	5	13	0	22
Senior Member (Academic)	1	32	47	48	16	144
Senior Member (Administrative)	0	1	3	2	0	6
Senior Staff	10	21	18	15	0	64
GRAND TOTAL	11	58	73	78	16	236

INSTITUTE OF DISTANCE LEARNING

Staff Type	<= 30 Yrs	31-40 Yrs	41-50 Yrs	51-60 Yrs	61 + Yrs	Total
Junior Staff	0	1	2	1	0	4
Senior Member (Administrative)	0	3	4	4	0	11
Senior Staff	3	2	2	8	0	15
GRAND TOTAL	3	6	8	13	0	30

HALLS OF RESIDENCE

HALL	NO.	OF STUD	ENTS	NO	. OF ROO	MS	NO	OF FLOO	ORS	NO. OF KITCHENETTES		
HALL	M	F	TOTAL	M	F	TOTAL	M	F	TOTAL	M	F	TOTAL
UNITY HALL	896	896	1792	224	224	448	8	8	16	0	0	0
AFRICA HALL	384	376	760	96	96	192	8	8	16	0	0	1
INDEPENDENT HALL	784	392	1176	196	98	294	11	4	15	0	0	1
QUEENS HALL	768	408	1176	192	102	294	12	3	15	0	0	0
UNIVERSITY HALL	384	788	1172	96	198	294	7	5	12	0	0	5
REPUBLIC HALL	560	616	1176	161	133	294	11	7	18	0	0	0
OTUMFUOR OSEI AGYEMANG PREMPEH II HOSTEL (OLD)	140	113	253	70	57	127	0	0	3	70	57	127
OTUMFUOR OPOKU WARE II HOSTEL (NEW BRUNEI)	263	188	451	132	94	226	0	0	4	128	94	222
NANA AFIA SERWAA KOBI AMPEM HOSTEL (BABY BRUNEI)	489	444	933	122	111	233	0	0	4	122	111	233
CHANCELLOR'S HALL (HALL 7)	360	589	949	90	147	237	0	0	6	90	147	237
BRUNEI COMPLEX	917	844	1761	305	281	586	0	0	7	305	281	586
TOTAL			11599			3225			116			1412

APPROVED HOSTELS BY OCCUPANCY OF STUDENTS

HOSTEL	NO. OF STUDENTS			NO. OF	NO. OF		
	М	F	TOTAL	ROOMS	FLOORS	KITCHENETTE	TOILET
NEVADA	235	182	417	106	4	0	106
CRYSTAL ROSE	220	175	395	180	5	0	180
SPLENDOR	228	142	370	150	4	0	150
GHANA HOSTELS	202	162	364	276	4	0	276
WESTEND	184	170	354	100	3	0	101
P III HOSTEL	172	160	332	102	4	0	102
ADOM- BI HOSTEL	185	142	327	110	4	0	110
FLINT XKLUSIV	145	172	317	136	5	0	137
ULTIMATE HOSTEL	186	98	284	108	4	0	108
DESTINY VIEW	158	108	266	56	4	0	56
PINAMANG HOSTEL	128	126	254	80	4	0	80
CELIA ROYAL	70	180	250	90	4	4	91
NANA ADOMAH	180	68	248	112	4	0	112
CANAM HALL	90	120	210	60	5	0	60
GEORGIA HOSTEL	160	42	202	100	4	0	100
WHITE HOUSE	92	108	200	58	3	0	58
SUNCITY	120	80	200	50	4	0	50
FRONTLINE INN	130	63	193	65	4	0	65
WAGYINGO	98	92	190	90	4	0	91
CANAM GOLD	98	82	180	60	4	0	60
PRESTIGE	105	60	165	72	4	0	72
BY HIS GRACE	68	97	165	59	4	0	60
MORNING STAR PALACE (ANNEX)	70	85	155	84	3	0	84

HOSTEL	NO. OF STUDENTS		T0741	NO. OF	NO. OF		TOU 57
	M	F	TOTAL	ROOMS	FLOORS	KITCHENETTE	TOILET
SHEPHERDSVILLE	98	55	153	51	3	0	51
KGEE	80	72	152	60	4	0	61
ANGLICAN HOSTEL	110	40	150	80	4	0	80
JOHANNES	108	42	150	65	3	0	65
MASS	90	60	150	60	3	0	60
PREMIER TOWER PALACE	98	52	150	50	3	0	50
NYANTAKYI	112	36	148	46	5	0	46
JENEST HOSTEL	78	60	138	30	3	0	30
ROYAL GATE HOSTEL LTD.	72	61	133	41	3	0	42
FRONTLINE APARTMENT	93	40	133	40	4	0	40
HAPPY FAMILY	80	52	132	42	4	0	42
STANDARD	88	44	132	40	3	0	41
FRANCO HOSTEL	86	44	130	40	3	0	40
FRANCO HOSTEL ANNEX	80	50	130	40	3	0	40
NEW FRANCO	90	40	130	40	4	0	40
AMEN HOSTEL ANNEX	68	56	124	58	5	0	58
R&B	82	42	124	44	2	0	44
NYAME MIREKU	38	82	120	60	4	0	60
CANAM APPARTMENT	60	60	120	40	4	0	40
CHARIS	76	44	120	40	3	0	40
WHITPAM A	86	32	118	50	4	0	50
WHITPAM B	62	56	118	50	4	0	50
CHRISTLIKE	58	60	118	42	3	0	42
BEACON HOSTEL	85	32	117	39	4	0	39
BANIVILLAS HOSTEL	62	54	116	79	3	0	79

HOSTEL	NO. OF STUDENTS			NO. OF	NO. OF		
	M	F	TOTAL	ROOMS	FLOORS	KITCHENETTE	TOILET
AMEN HOSTEL INN	72	42	114	56	4	0	56
RISING STAR (NYBERG)	80	32	112	51	3	0	51
CANAM EXECUTIVE	63	43	106	54	4	0	54
HIGH ACHIEVERS	84	22	106	50	3	0	50
AMANDA HOSTEL	48	56	104	34	2	0	34
FRONTLINE COURT	69	34	103	36	4	0	36
NO WEAPON ANNEX	45	52	97	54	3	0	54
ASANSIKA HOSTEL	60	36	96	62	3	0	62
AMEN APPARTMENT	48	48	96	24	2	0	24
DE-LISA HOSTEL ANNEX	46	47	93	40	4	0	40
MANCHESTER	30	62	92	32	3	0	32
GLORY BE TO GOD ANNEX	52	40	92	30	4	0	30
JALEX HOSTEL	68	24	92	30	2	0	30
CEPOS HOSTEL	68	22	90	54	3	0	54
RISING SUN	69	20	89	30	3	0	30
HYDES	68	20	88	33	3	0	33
THINK JESUS	44	44	88	22	2	0	22
DE-LISA HOSTEL MAIN	52	35	87	34	3	0	34
HALLOWED	62	24	86	40	4	0	40
THE HOPES COMMUNITY	44	40	84	39	2	0	39
HONESTY STUDENTS HOSTEL	56	28	84	32	2	0	32
FOSUA HOMES	48	36	84	28	3	0	28
AFRIM	47	35	82	40	2	0	40
DAKENS INT. HOSTEL	54	28	82	32	3	0	32
BESCO	62	19	81	45	4	0	45

HOSTEL	NO. OF STUDENTS		TOTAL	NO. OF	NO. OF		TOU 57
	M	F	TOTAL	ROOMS	FLOORS	KITCHENETTE	TOILET
ABUNDANT GRACE	56	24	80	28	2	4	28
JITA 2	48	32	80	20	3	0	20
AMERICAN HOUSE	40	36	76	36	3	0	37
JECADO HOSTEL	52	24	76	30	3	0	30
BLUE ARK	34	42	76	25	3	0	26
THE LIBERTY	52	23	75	35	2	0	35
KWAKYEWAA	54	20	74	40	4	0	40
VICTORY TOWERS	48	24	72	50	3	0	51
NO WEAPON	56	16	72	36	3	0	36
MILLENIUM	68	4	72	32	3	0	32
LONG ISLAND	42	30	72	28	2	0	28
PROVIDENCE	40	28	68	36	2	0	36
B O EXECUTIVE HOSTEL	30	38	68	23	3	0	23
JITA HOSTEL	40	28	68	20	2	0	20
ANAROSA HOSTEL	41	25	66	34	3	0	34
ORANGE HOSTEL	52	12	64	31	4	0	31
GEORGE EMPIRE (AMANDA)	21	42	63	29	3	0	29
THE BEST	40	20	60	30	2	0	30
DIVINE KARMA	34	26	60	26	2	0	26
SHALOM KIBUTZ	90	42	58	59	3	0	59
CRESTHAVEN	40	18	58	28	3	0	28
RICHBAD	18	40	58	25	3	0	25
THY WILL BE DONE	28	24	52	34	2	0	34
MORNING STAR PALACE (MAIN)	42	10	52	28	2	0	28
GLORY BE TO GOD	28	20	48	20	2	0	20

HOSTEL	NO. OF STUDENTS		TOTAL	NO. OF	NO. OF	KITOUENETTE	TOU 57
	M	F	TOTAL	ROOMS	FLOORS	KITCHENETTE	TOILET
THY KINGDOM COME	20	28	48	20	2	0	20
AMEN HOSTEL MAIN	27	20	47	40	2	0	40
DEVALIPAH	26	18	44	15	3	0	15
CASA MARIA HOSTEL	22	18	40	20	3	0	20
ZORO 1	22	18	40	20	2	0	20
ENIN	24	14	38	20	3	0	20
OUTLOOK HOSTEL	18	12	30	15	2	0	15
TOTAL	7871	5645	13627	5446	339	8	5457